CIGOGNE UCITS

M&A Arbitrage Monthly Factsheet - March 2025



Assets Under Management : 61 594 284 € Net Asset Value - C2 Shares : 1 333.08 €

INVESTMENT OBJECTIVES

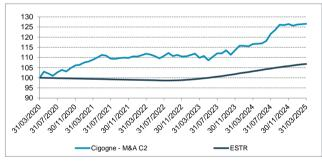
The sub-fund's objective is to generate regular returns not correlated with the main market trends, in a context of risk controls. The choice of the assets is guided by an arbitration of mergers and/or acquisitions, consisting in benefiting from the price differences, which can appear at the time of takeover bids or exchange. Based on a solid and detailed analysis of the economic, legal and competitive frameworks, initiated operations are mainly held until the finalization of the offer. The portfolio only focuses on declared M&A situations. Initiated strategies consist in acquiring shares of the target company (cash offer) and selling shares of the acquirer (stock, cash and stock offer) or conversely if we expect the bid to fail. The sub-fund may also develop strategies on corporate action arbitrage such as preferential subscription rights.

PERFORMANCES													
	January	February	March	April	May	June	July	August	September	October	November	December	YTD
2025	0.46%	0.10%	0.17%										0.74%
2024	-0.04%	-0.22%	1.02%	0.08%	0.15%	1.03%	2.96%	1.63%	2.04%	-0.13%	0.42%	-0.63%	8.56%
2023	0.59%	0.59%	-1.83%	0.83%	-1.97%	1.63%	1.52%	0.01%	1.35%	-1.94%	2.01%	1.94%	4.70%
2022	-0.02%	0.57%	0.65%	-0.37%	-0.74%	-0.93%	1.11%	1.28%	-1.36%	0.51%	-0.68%	0.08%	0.06%
2021	1.04%	0.40%	0.86%	1.01%	1.12%	-0.29%	-1.34%	-0.07%	0.30%	0.21%	-0.11%	0.67%	3.84%

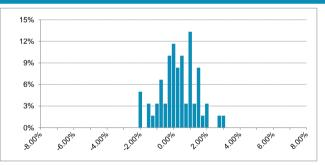
PORTFOLIO STATISTICS FOR 5 YEARS / SINCE 24/05/2013

	Cigogne UCITS	- M&A Arbitrage	ES	STR	HFRX Global Hedge Fund EUR Index		
	5 years	From Start	5 years	From Start	5 years	From Start	
Cumulative Return	26.61%	33.31%	6.80%	4.54%	13.51%	-2.75%	
Annualised Return	4.83%	2.46%	1.32%	0.38%	2.56%	-0.24%	
Annualised Volatility	3.99%	4.37%	0.26%	0.20%	3.21%	4.06%	
Sharpe Ratio	0.88	0.48	-	-	0.39	-0.15	
Sortino Ratio	1.52	0.70	-	-	0.66	-0.21	
Max Drawdown	-3.66%	-17.30%	-1.36%	-3.52%	-8.68%	-19.68%	
Time to Recovery (m)	2,54	45,46	8,77	16,15	> 17,77	> 62,08	
Positive Months (%)	66.67%	67.13%	51.67%	28.67%	63.33%	56.64%	

PERFORMANCE (NAV) FOR 5 YEARS



DISTRIBUTION OF MONTHLY RETURNS FOR 5 YEARS



INVESTMENT MANAGERS' COMMENTARY

The activity in mergers and acquisitions slowed down at the end of this quarter, coinciding with the correction of U.S. stock markets. This decline notably follows economic and political announcements regarding a potential increase in tariffs. In such a context, companies find themselves deprived of tangible data, operating in an increasingly opaque environment. Despite this situation, the privatization of Walgreens Boots Alliance by Sycamore Partners was announced. The second-largest pharmacy chain in the U.S. is now valued at nearly \$10 billion and represented the monthly major deal. In this particularly uncertain environment, the portfolio has shown resilience. The specialty focused on smaller capitalizations deserves to be highlighted during this period. Indeed, several investments made significant progress, with the main one being First Financial Northwest Bank. The target company's stock rose sharply following the National Union Administration's approval of the sale of assets to Global Federal Credit Union, a prerequisite for the completion of the merger between the American banks. This long-awaited decision should allow the deal to be finalized quickly. The strategy initiated with Intra-Cellular Therapies can also be emphasized. Our expectations of a quick closure for such a significant deal proved to be correct. On January 13, 2025, the pharmaceutical giant Johnson & Johnson announced the acquisition of the neurological drug manufacturer to strengthen its position in the

allowed us to further increase our exposure to this stock after gradually building it up throughout March.

Finally, we sought to remain active in this volatile environment, mainly focusing on strengthening end-of-life strategies such as Learning Technologies Group and Intra-Cellular Therapies, which presented the most measured risks.

brain disease treatment market. Six weeks later, the U.S. antitrust body (Hart-Scott-Rodino) approved the transaction without further investigation, and by the end of March, the target company's shareholders had approved the integration. The announcement of the payment for the first week of April

MAIN POSITIONS								
TARGET	ACQUIRER	WEIGHT	PAYMENT TYPE	TARGET SECTOR	GEOGRAPHICAL ZONE			
HARGREAVES LANSDOWN	PRIVATE EQUITY	8.75%	Cash	Financial Services	Europe			
INTRA-CELLULAR THERAPIES	JOHNSON & JOHNSON	4.80%	Cash	Health Care	United States			
ESR GROUP	PRIVATE EQUITY	4.60%	Cash - Convertible	Technology	Asia			
FUJI SOFT	KKR	3.95%	Cash	Technology	Asia			
DISCOVER FINANCIAL SERVICES	CAPITAL ONE FINANCIAL	3.41%	Stock	Financial Services	United States			

CIGOGNE UCITS

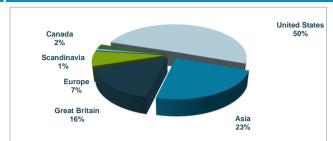
M&A Arbitrage Monthly Factsheet - March 2025



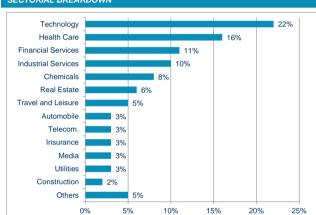
PAYMENT TYPE



GEOGRAPHICAL BREAKDOWN



SECTORIAL BREAKDOWN



PORTFOLIO STATISTICS

Number of strategies	125
New strategies	36
Closed strategies	20
Time to completion (days)	94
Small Cap (<750 MUSD)	26%
Large Cap (>750 MUSD)	74%

RISK PROFILE Lower Risk **Higher Risk** Potentially lower Return Potentially higher Return 5

The risk category has been determined on the basis of historical and simulated data and may not be a reliable indication of the future risk profil. The risk and reward category shown does not necessarily remain unchanged and the categorization of the fund may shift over time.

LU0893376748

1,00%

Up to 2%

CHARACTERISTICS

Management Company Cigogne Management SA Advisor **CIC Marchés** Domiciliation Luxemboura **Fund's Inception Date** March 2013 **Legal Form** SICAV UCITS Valuation Weekly, every Friday Liquidity Weekly Cut-Off 2 Business Days Depositary Bank Banque de Luxembourg **Administrative Agent** UI efa Auditor **KPMG Luxembourg**

ISIN code Management Fee Performance Fees **Subscription Fee Redemption Fee Minimum Subscription**

Subsequent Subscription

Country of Registration

20% above €STR with a High Water Mark

None **EUR** 500.000 1.000 LU, FR, BE, DE, CH

DISCLAIMER

The information contained herein is provided for information purposes only and shall only be valid at the time it is given. No guarantee can be given as to the exhaustiveness timeliness or accuracy of this information. Past performance is no indication of future returns. Any investment may generate losses or gains. The information on this document is not intended to be an offer or solicitation to invest or to provide any investment service or advice. Potentially interested persons must consult their own legal and tax advisor on the possible consequences under the laws of their country of citizenship or domicile. Any person must carefully consider the appropriateness of their investments to their specific situation and ensure that they understand the risks involved. Subscriptions to fund shares will only be accepted on the basis of the latest prospectus and the most recent annual report or semi-annual report if the latter is more recent.

CONTACTS

CIGOGNE MANAGEMENT S.A.

18 Boulevard Royal L - 2449 Luxembourg LUXEMBOURG

www.cigogne-management.com contact@cigogne-management.com

